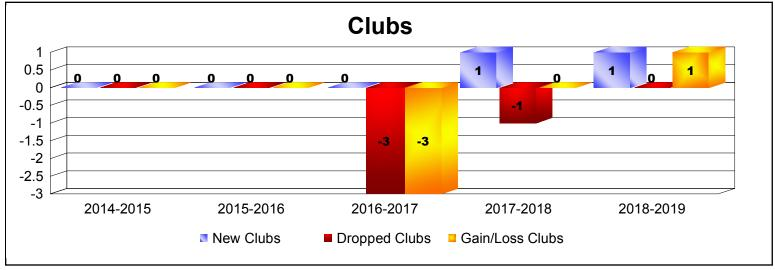
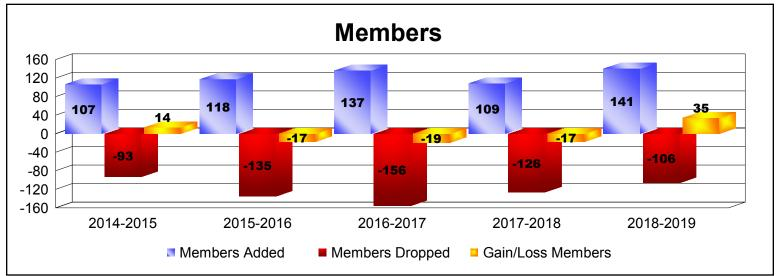
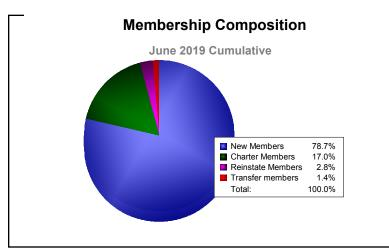
District 112 B

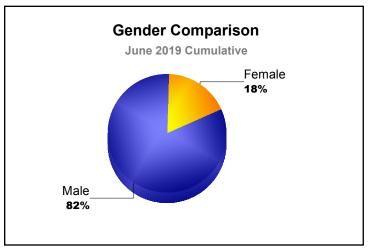
As of June 2019 Cumulative

Year	New Clubs	Dropped Clubs	Gain/ Loss Clubs	New Members	Charter Members	Reinstate Members	Transfer Members	Total Member Added	Total Members Dropped	Gain/ Loss Members
2014-2015	0	0	0	99	0	2	6	107	-93	14
2015-2016	0	0	0	108	0	5	5	118	-135	-17
2016-2017	0	-3	-3	94	6	2	35	137	-156	-19
2017-2018	1	-1	0	75	21	5	8	109	-126	-17
2018-2019	1	0	1	111	24	4	2	141	-106	35
Average	0	-1	0	97	10	4	11	122	-123	-1









MBR0065 Page 1 of 1 10/3/2019 3:08:22PM